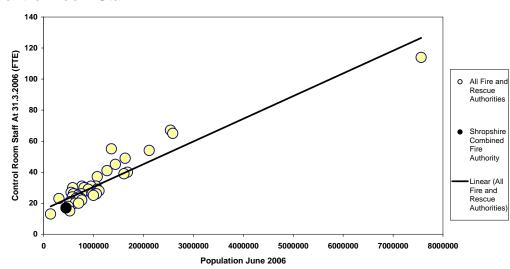
# Control Room, Other and All Staff

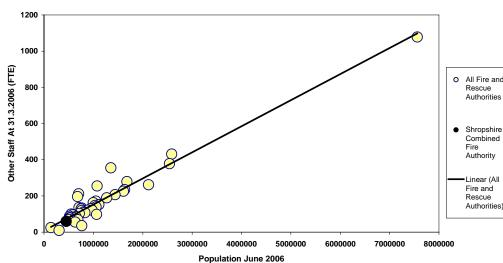


**Control Room Staff** 

Nationally Number of Control Room Staff increases as population increases

#### Shropshire

The number of Control Room Staff in Shropshire is below the trend line



## Other Staff

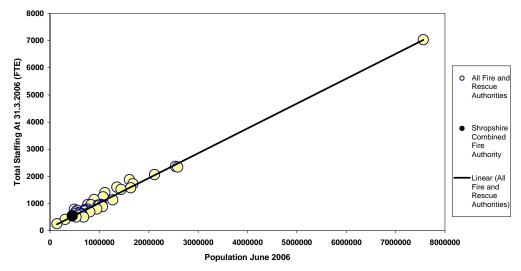
Nationally Number of Other Staff increases as population increases

### Shropshire

The number of Other Staff in Shropshire is below the trend line



## **Totals All Staff**



#### Nationally

The total number of 'All Staff' increases as population increases

#### Shropshire

The total number of 'All Staff' in Shropshire is on the trend line

(Note: This chart takes no account of whether staff are wholetime or retained e.g., over 50% of Shropshire's staff are Retained)

